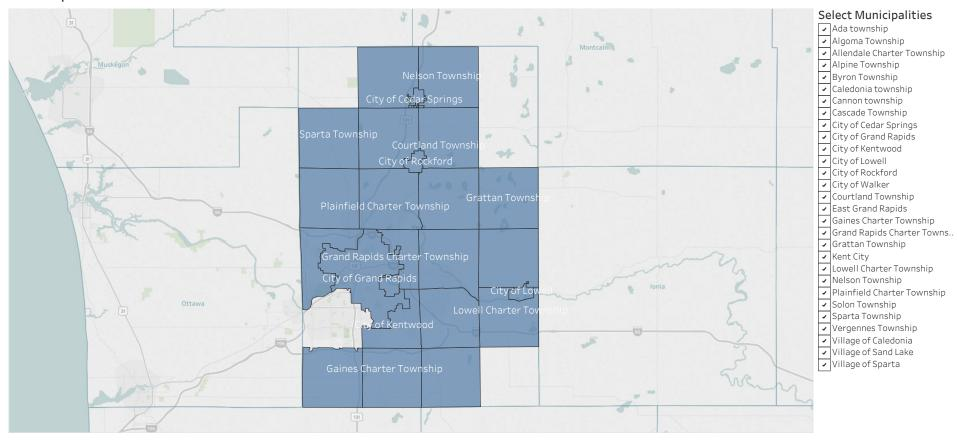
Kent County

Municipalities

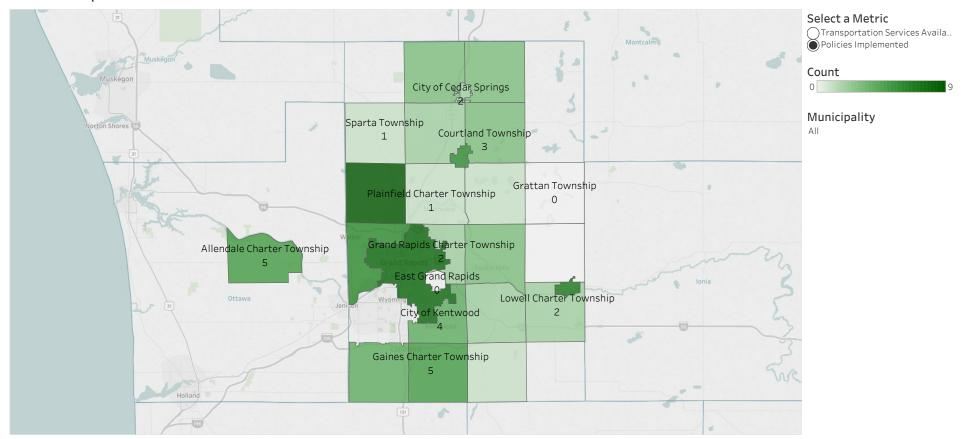


Policy Implementation by Municipality (self-reported)

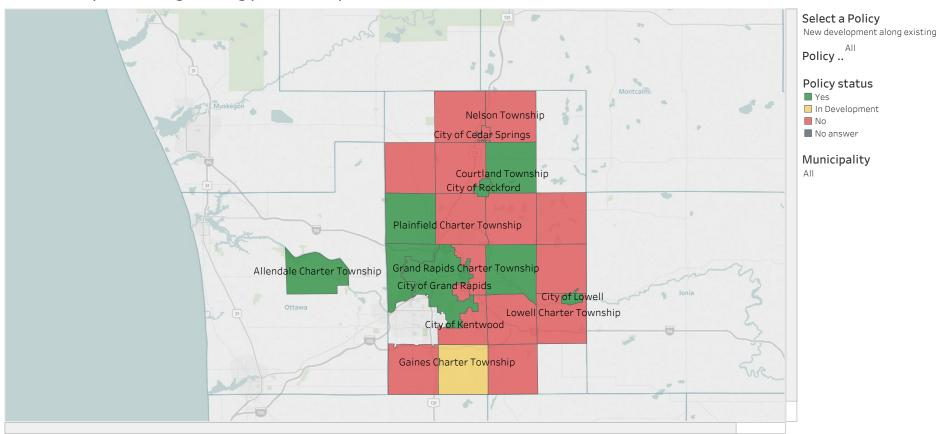
	Municipality / % of Implemented Policies														: :																
Legend ● Yes ▲ In development ◆ No		Alpine Township	Grand Rapids City	The Rapid	Lowell City	Walker City	Rockford City	Gaines Charter Tow	Allendale Charter To.	Kentwood City	Byron Township	Village of Sparta	Nelson Township	Courtland Township	Cascade	Solon Township	Ada Township	Lowell Charter Town.	Algoma Township	Cascade Charter To	GR Charter Township	Cedar Springs City	Village of Caledonia	Sparta Township	Plainfield Township	Cannon Township	Caledonia Township	Village of Sand Lake	Vergennes Township	Grattan Township	East Grand Rapids Ci
Policies	%	90%	80%	70%	70%	60%	60%	50%	50%	40%	40%	30%	30%	30%	30%	30%	30%	20%	20%	20%	20%	20%	10%	10%	10%	10%	10%	0%	0%	0%	0%
ADA (Americans with Disabilities Act) compliance	23%	•	•	•	_	•	•	•	•	•	•	•	•	•	•	•	•	•	•	•	•	•	•	•	•	•	•	•	•	•	
Anticipation of innovative transportation	30%			•			•		•		•	•		•		•	•	•	•			•	•	•	•	•	•	•	•	•	
Creation of a walkable community	63%														\				•	•			•	\			•	•		•	•
Employer awareness of alterative transportation options	7%	•	<u> </u>	•	•	•	•	<u> </u>		•	•	•	•	•	•			•	•	•			•	•	•	•	•	•		•	
Intergovernmental consultation with neighboring municipalities	43%			•						•	•				•			•					•		•	•		•		•	
Mode shift targets	13%	•	•	•	•	•	•	•	•	•	•	•	•	•	•	•	•	•	_	•	•	•	•	•	•	•	•	<u> </u>	•	•	
New development along existing public transportation	33%	•	•						•	•	•	•	•	•		•		•	•	•	•	•	•	•	•	•	•	•	•	•	•
Ongoing inspection and improvement of development	37%							_		•	•	•	•	•				•		•	•	_	•	•		•	•	•	_	•	•
Sidewalk maintenance and snow removal	57%												\	•	\					•				•	•	•	•	\		\	
WHO/AARP "Age-Friendly Community" compliance	7%	•	<u> </u>	•	•	•	A	<u> </u>	•	•	•	•	•	•	٠	•	•	•	•		٠	•	•	•	•	•	•	•	•	•	

Number of Policies Within Each Municipality

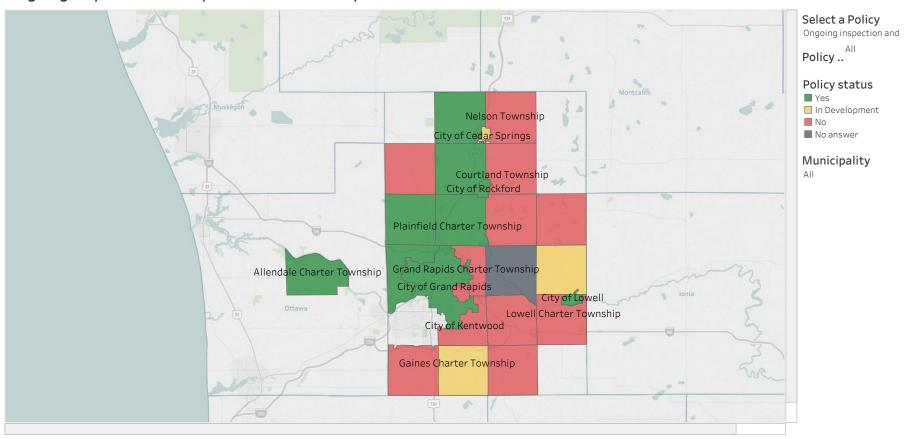
Policies Implemented



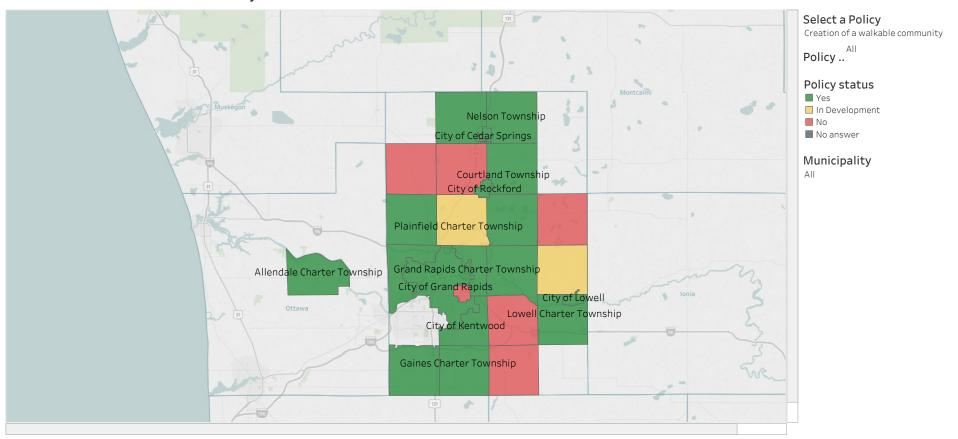
New development along existing public transportation



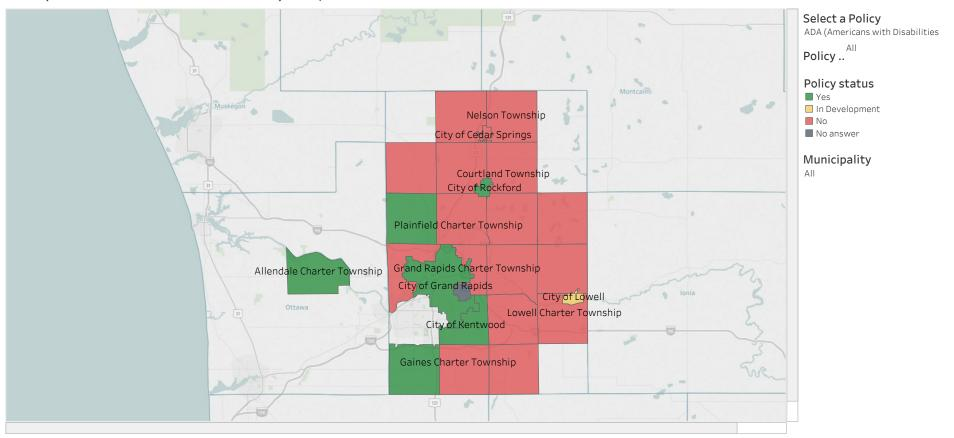
Ongoing inspection and improvement of development



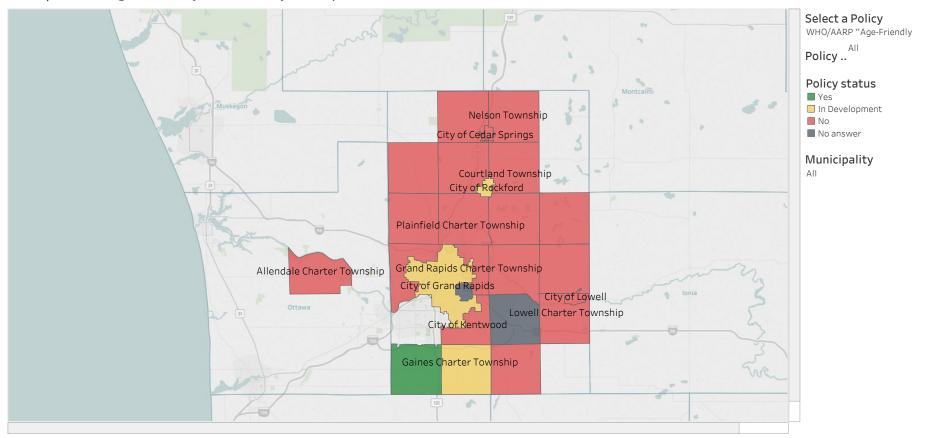
Creation of a walkable community



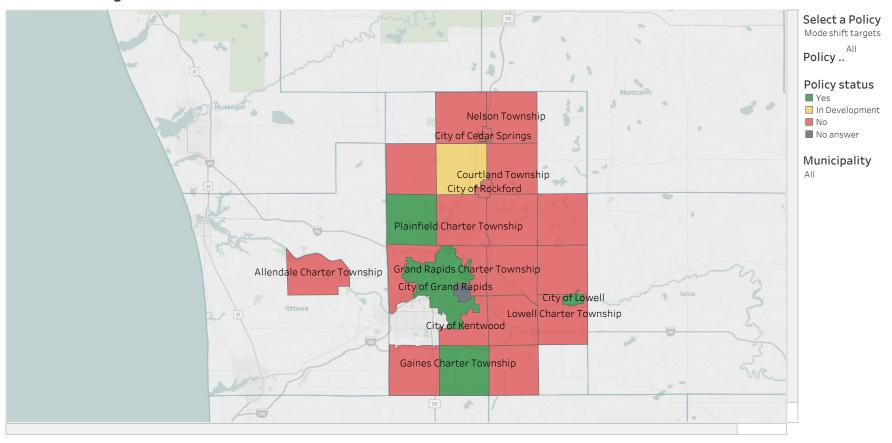
ADA (Americans with Disabilities Act) compliance



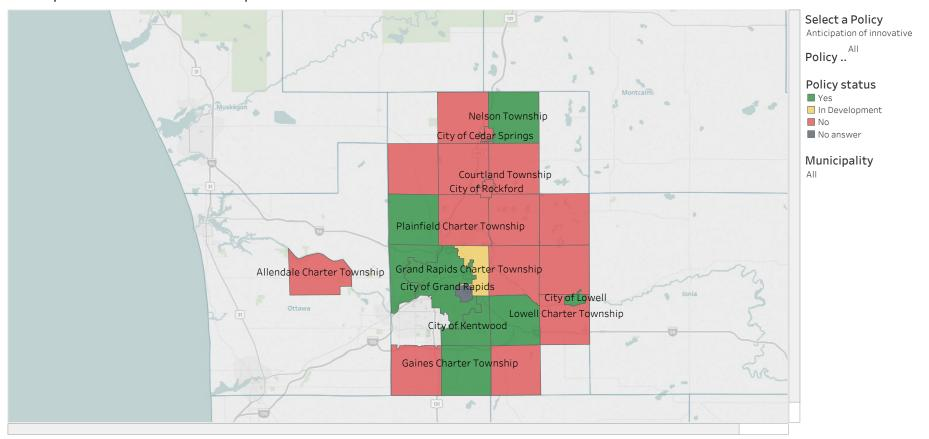
WHO/AARP "Age-Friendly Community" compliance



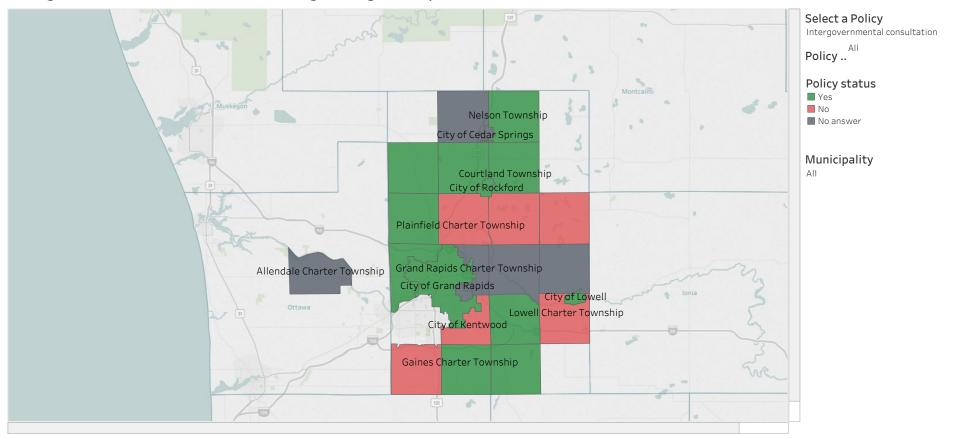
Mode shift targets



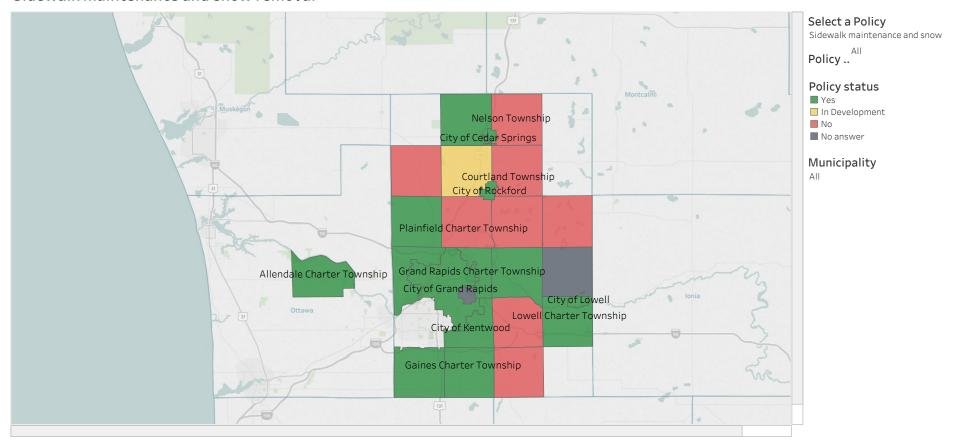
Anticipation of innovative transportation



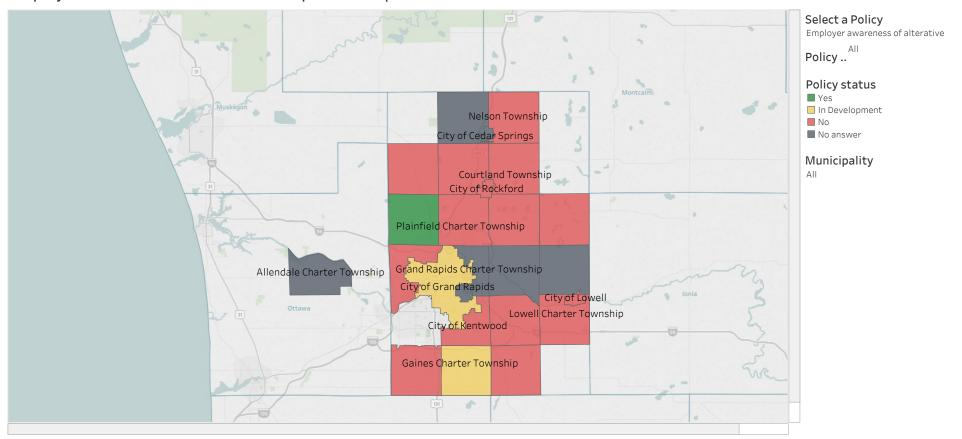
Intergovernmental consultation with neighboring municipalities



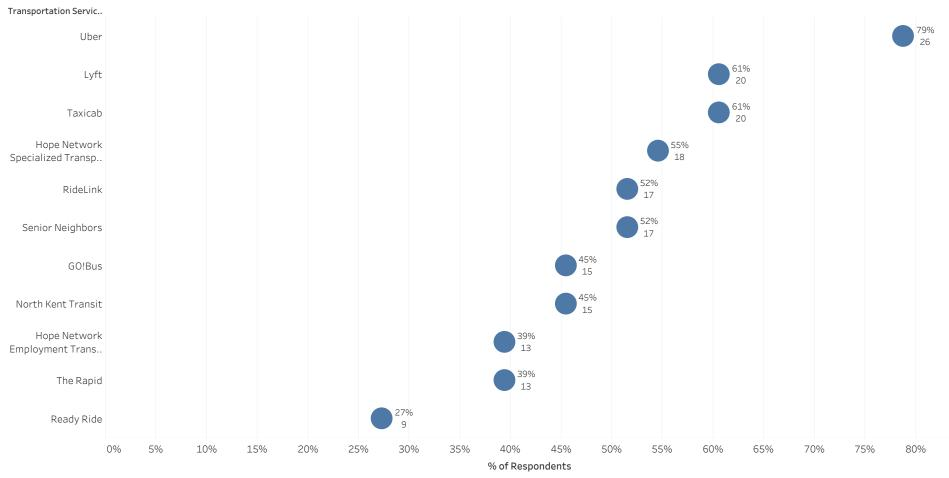
Sidewalk maintenance and snow removal



Employer awareness of alterative transportation options



What transportation services are available to your municipality's residents? Check all that apply.

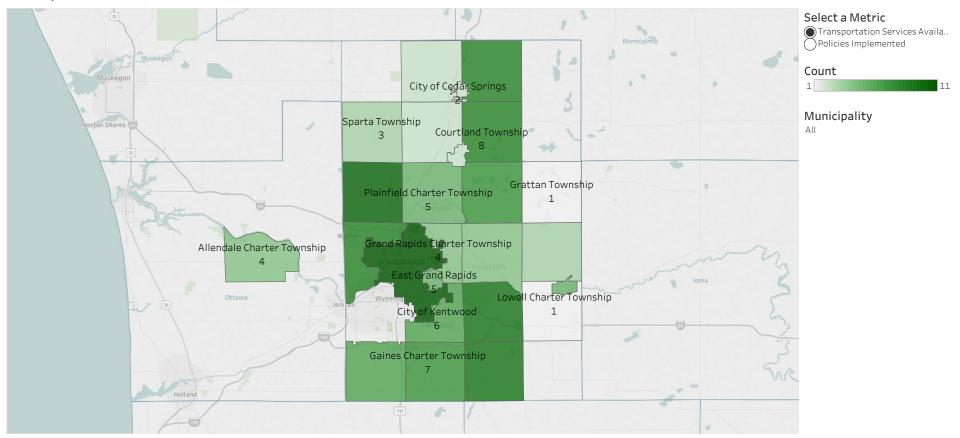


Available Services by Municipality (self-reported)

	Municipality / % Available Services																																	
Legend ◆ No ● Yes		Kent County	Grand Rapids City	Cascade	Grand Rapids	Alpine Township	Cascade Charter To	Caledonia Township	Walker City	The Rapid	Nelson Township	Courtland Township	Gaines Charter Tow	Cannon Township	Kentwood City	Byron Township	Village of Caledonia	Plainfield Township	Lowell City	East Grand Rapids C	Grand Rapids Towns	GR Charter Township	Allendale Charter To	Ada Township	Village of Sparta	Vergennes Township	Sparta Township	Rockford City	Algoma Township	Village of Sand Lake	Solon Township	Lowell Charter Town	Grattan Township	Cedar Springs City
Transportation Services	%	92%	92%	92%	83%	83%	75%	75%	67%	67%	67%	67%	58%	58%	50%	50%	42%	42%	42%	42%	33%	33%	33%	33%	25%	25%	25%	17%	17%	8%	8%	8%	8%	8%
Uber	79%	•	•		•	•	•	•	•		•	•	•	•	•	•	•	•		•	•	•	•	•	•	•	•	•	•	•	•	•	•	•
The Rapid	39%	•	•	•	•	•	•	•	•	•	•	•	•	•	•	•	•	•	•	•	•	•	•	•	•	•	•	•	•	•	•	•	•	•
Taxicab	61%	•	•	•	•	•	•	•	•	•	•	•	•		•	•	•	•		•	•	•	•	•	•	•	•	•	•	•	•	•	•	•
Senior Neighbors	52%	•	•	•	•	•	•	•	•	•	•	•	•	•	•	•	•	•	•	•	•	•	•	•	•	•	•	•	•	•	•	•	•	•
RideLink	52%	•	•	•	•	•	•	•	•	•	•	•	•	•	•	•	•	•	•	•	•	•	•	•	•	•	•	•	•	•	•	•	•	•
Ready Ride	27%	•	•	•	•	•	•	•	•	•	•	•	•	•	•	•	•	•	•	•	•	•	•	•	•	•	•	•	•	•	•	•	•	•
North Kent Transit	45%	•	•	•	•	•	•	•	•	•	•	•	•	•	•	•	•	•	•	•	•	•	•	•	•	•	•	•	•	•	•	•	•	•
Lyft	61%	•	•	•	•	•	•	•	•	•	•	•	•	•	•	•	•	•		•	•	•	•	•	•	•	•	•	•	•	•	•	•	•
Hope Network Specialized Transportation	55%		•	•	•	•	•	•	•	•	•	•	•	•	•	•	•	•	•	•	•	•	•	•	•	•	•	•	•	•	•	•	•	•
Hope Network Employment Transportation	39%	•	•	•	•	•	•	•	•	•	•	•	•	•	•	•	•	•	•	•	•	•	•	•	•	•	•	•	•	•	•	•	•	•
GO!Bus	45%	•	•	•	•	•	•	•	•	•	•	•	•	•	•	•	•	•	•	•	•	•	•	•	•	•	•	•	•	•	•	•	•	•

Number of Available Services Within Each Municipality

Transportation Services Available



How do you feel your municipality compares to the rest of the county regarding accessibility, policies, public transportation, and on-demand transportation? Choose one answer below.

